
# **GATE ME**

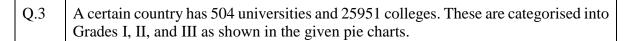
# **Previous Year Paper** 2023



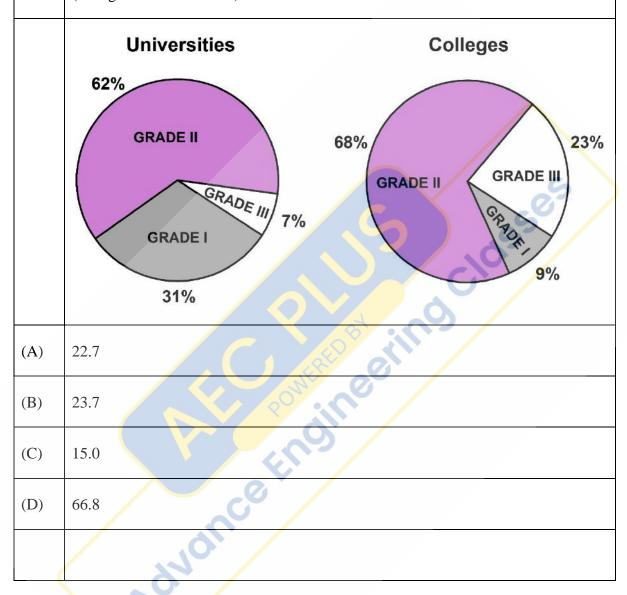


### Q.1 – Q.5 Carry ONE mark Each

Q.1	He did not manage to fix the car himself, so he in the garage.
(A)	got it fixed
(B)	getting it fixed
(C)	gets fixed
(D)	got fixed
	C) LEUD BOILL
Q.2	Planting: Seed:: Raising:
	(By word meaning)
	CO V
(A)	Child
(B)	Temperature
(C)	Height
(D)	Lift



What is the percentage, correct to one decimal place, of higher education institutions (colleges and universities) that fall into Grade III?





Q.4	The minute-hand and second-hand of a clock cross each other times between 09:15:00 AM and 09:45:00 AM on a day.
(A)	30
(B)	15
(C)	29
(D)	31
	1053
	Advoince Engineering Advoince Engineering



Q.5	The symbols $O$ , $*$ , $\Delta$ , and $\square$ are to be filled, one in each box, as shown below.
	The rules for filling in the four symbols are as follows.
	<ol> <li>Every row and every column must contain each of the four symbols.</li> <li>Every 2×2 square delineated by bold lines must contain each of the four symbols.</li> </ol>
	Which symbol will occupy the box marked with '?' in the partially filled figure?
	? \ \ \ \ \ \ \ \ \ \ \ \ \ \ \ \ \ \ \
(A)	
(B)	*
(C)	
(D)	



# Q.6 – Q.10 Carry TWO marks Each

Q.6	In a recently held parent-teacher meeting, the teachers had very few complaints about Ravi. After all, Ravi was a hardworking and kind student. Incidentally, almost all of Ravi's friends at school were hardworking and kind too. But the teachers drew attention to Ravi's complete lack of interest in sports. The teachers believed that, along with some of his friends who showed similar disinterest in sports, Ravi needed to engage in some sports for his overall development.  Based only on the information provided above, which one of the following statements can be logically inferred with <i>certainty</i> ?
(A)	All of Ravi's friends are hardworking and kind.
(B)	No one who is not a friend of Ravi is hardworking and kind.
(C)	None of Ravi's friends are interested in sports.
(D)	Some of Ravi's friends are hardworking and kind.
	Advoince Engline  Advoince Engline



Q.7	Consider the following inequalities
	$p^2 - 4q < 4$
	3p + 2q < 6
	where $p$ and $q$ are positive integers.
	The value of $(p+q)$ is
(A)	2
(B)	1 6 6503
(C)	3
(D)	4
	CO Million College
	Advonce Englin



Q.8	<ul> <li>Which one of the sentence sequences in the given options creates a coherent narrative?</li> <li>(i) I could not bring myself to knock.</li> <li>(ii) There was a murmur of unfamiliar voices coming from the big drawing room and the door was firmly shut.</li> <li>(iii) The passage was dark for a bit, but then it suddenly opened into a bright kitchen.</li> <li>(iv) I decided I would rather wander down the passage.</li> </ul>
(A)	(iv), (i), (iii), (ii)
(B)	(iii), (i), (ii), (iv)
(C)	(ii), (i), (iv), (iii)
(D)	(i), (iii), (ii), (iv)
_	SOME CO



Q.9	How many pairs of sets (S,T) are possible among the subsets of {1, 2, 3, 4, 5, 6} that satisfy the condition that S is a subset of T?
(A)	729
(B)	728
(C)	665
(D)	664
	1053
	Advoince Endineering Advoince Endineering



Q.10	An opaque pyramid (shown below), with a square base and isosceles faces, is suspended in the path of a parallel beam of light, such that its shadow is cast on a screen oriented perpendicular to the direction of the light beam. The pyramid can be reoriented in any direction within the light beam. Under these conditions, which one of the shadows <b>P</b> , <b>Q</b> , <b>R</b> , and <b>S</b> is NOT possible?
	Opaque pyramid  P  Q  S  S
(A)	P
(B)	Q
(C)	R
(D)	s

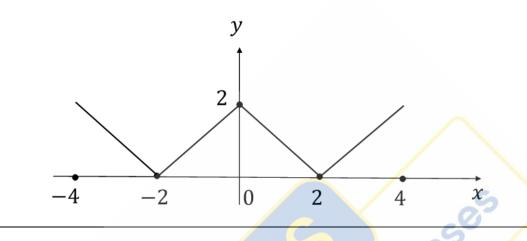


#### Q.11 – Q.35 Carry ONE mark Each

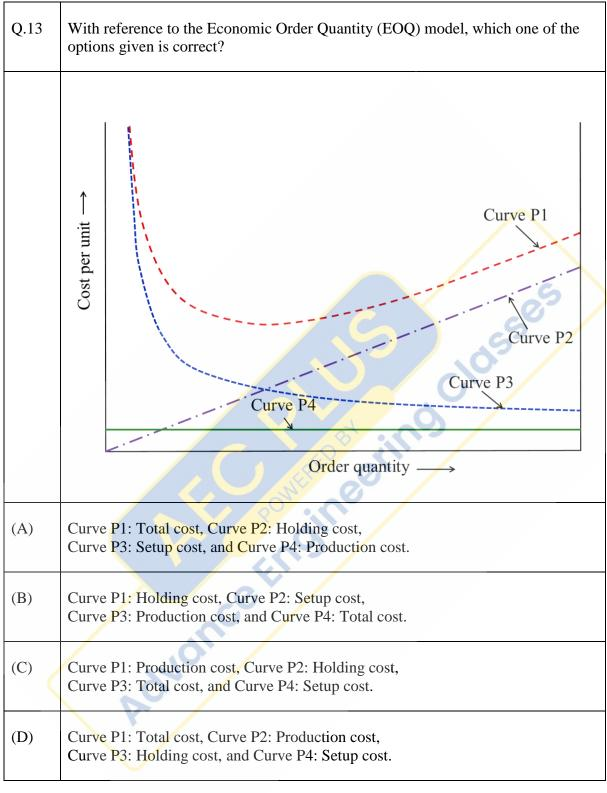
Q.11	A machine produces a defective component with a probability of 0.015. The number of defective components in a packed box containing 200 components produced by the machine follows a Poisson distribution. The mean and the variance of the distribution are
(A)	3 and 3, respectively
(B)	$\sqrt{3}$ and $\sqrt{3}$ , respectively
(C)	0.015 and 0.015, respectively
(D)	3 and 9, respectively
	Chair Continue of the Continue
	Advoince



Q.12 The figure shows the plot of a function over the interval [-4, 4]. Which one of the options given CORRECTLY identifies the function?



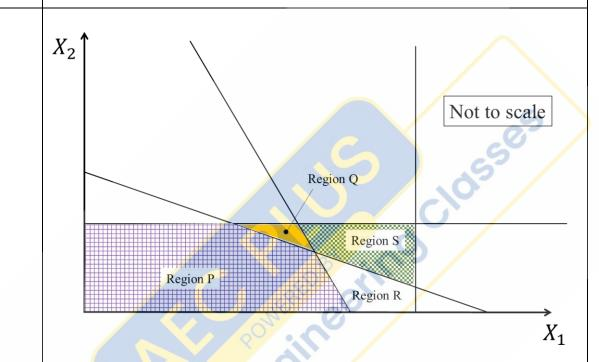
- (A) |2-x|
- (B) |2 |x||
- (C) |2 + |x||
- (D) 2-|x|



Q.14 Which one of the options given represents the feasible region of the linear programming model:

$$\begin{array}{c} \textit{Maximize} \ 45X_1 + 60X_2 \\ X_1 \leq 45 \\ X_2 \leq 50 \\ 10X_1 + 10X_2 \geq 600 \end{array}$$

$$25X_1 + 5X_2 \le 750$$



- (A) Region P
- (B) Region Q
- (C) Region R
- (D) Region S



Q.15	A cuboidal part has to be accurately positioned first, arresting six degrees of freedom and then clamped in a fixture, to be used for machining. Locating pins in the form of cylinders with hemi-spherical tips are to be placed on the fixture for positioning. Four different configurations of locating pins are proposed as shown. Which one of the options given is correct?
	Configuration P1  Configuration P2
	Configuration P3  Configuration P4
(A)	Configuration P1 arrests 6 degrees of freedom, while Configurations P2 and P4 are over-constrained and Configuration P3 is under-constrained.
(B)	Configuration P2 arrests 6 degrees of freedom, while Configurations P1 and P3 are over-constrained and Configuration P4 is under-constrained.
(C)	Configuration P3 arrests 6 degrees of freedom, while Configurations P2 and P4 are over-constrained and Configuration P1 is under-constrained.
(D)	Configuration P4 arrests 6 degrees of freedom, while Configurations P1 and P3 are over-constrained and Configuration P2 is under-constrained.



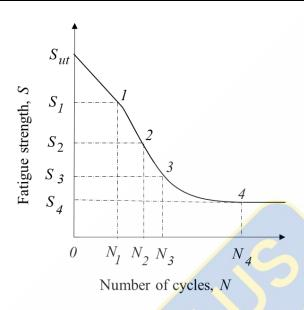
Q.16	The effective stiffness of a cantilever beam of length $L$ and flexural rigidity $EI$ subjected to a transverse tip load $W$ is
(A)	$\frac{3EI}{L^3}$
(B)	$\frac{2EI}{L^3}$
(C)	$\frac{L^3}{2EI}$
(D)	$\frac{L^3}{3EI}$
	40 Jille



_	
Q.17	The options show frames consisting of rigid bars connected by pin joints. Which one of the frames is non-rigid?
(A)	
(B)	5 565
(C)	
(D)	



Q.18 The S-N curve from a fatigue test for steel is shown. Which one of the options gives the endurance limit?



- (A)  $S_{ut}$
- (B)  $S_2$
- (C)  $S_3$
- (D)  $S_4$



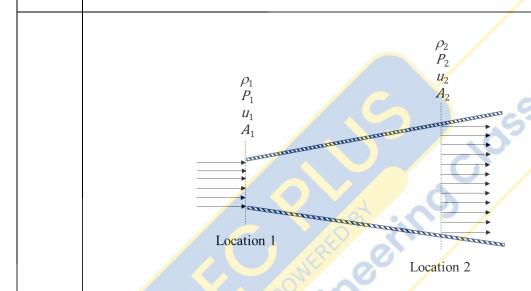
Q.19	Air (density = $1.2 \text{ kg/m}^3$ , kinematic viscosity = $1.5 \times 10^{-5} \text{ m}^2/\text{s}$ ) flows over a flat plate with a free-stream velocity of 2 m/s. The wall shear stress at a location 15 mm from the leading edge is $\tau_w$ . What is the wall shear stress at a location 30 mm from the leading edge?
(A)	$\tau_w/2$
(B)	$\sqrt{2} \tau_w$
(C)	2 τ <sub>w</sub>
(D)	$\tau_w/\sqrt{2}$
	Advdince lingline et lingline

Q.20 Consider an isentropic flow of air (ratio of specific heats = 1.4) through a duct as shown in the figure.

The variations in the flow across the cross-section are negligible. The flow conditions at Location 1 are given as follows:

$$P_1 = 100 \text{ kPa}, \ \rho_1 = 1.2 \text{ kg/m}^3, \ u_1 = 400 \text{ m/s}$$

The duct cross-sectional area at Location 2 is given by  $A_2 = 2A_1$ , where  $A_1$  denotes the duct cross-sectional area at Location 1. Which one of the given statements about the velocity  $u_2$  and pressure  $P_2$  at Location 2 is TRUE?



- (A)  $u_2 < u_1, P_2 < P_1$
- (B)  $u_2 < u_1, P_2 > P_1$
- (C)  $u_2 > u_1, P_2 < P_1$
- (D)  $u_2 > u_1$ ,  $P_2 > P_1$



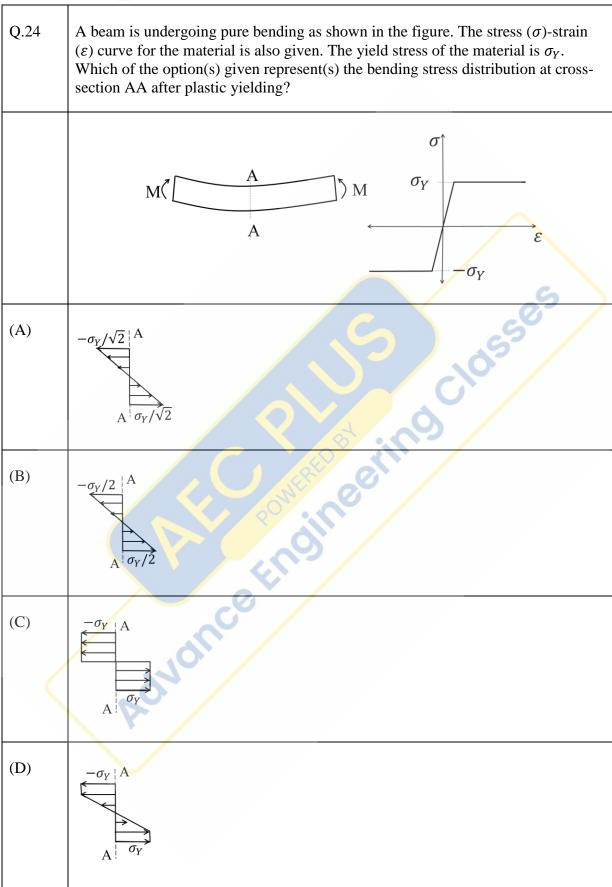
Q.21	Consider incompressible laminar flow of a constant property Newtonian fluid in an isothermal circular tube. The flow is steady with fully-developed temperature and velocity profiles. The Nusselt number for this flow depends on
(A)	neither the Reynolds number nor the Prandtl number
(B)	both the Reynolds and Prandtl numbers
(C)	the Reynolds number but not the Prandtl number
(D)	the Prandtl number but not the Reynolds number
	Clos
	Something of the Children of t
	Advonce lines



Q.22	A heat engine extracts heat $(Q_{\rm H})$ from a thermal reservoir at a temperature of 1000 K and rejects heat $(Q_{\rm L})$ to a thermal reservoir at a temperature of 100 K, while producing work $(W)$ . Which one of the combinations of $[Q_{\rm H}, Q_{\rm L}]$ and $W$ ] given is allowed?
(A)	$Q_{\rm H} = 2000  \text{J},  Q_{\rm L} = 500  \text{J},  W = 1000  \text{J}$
(B)	$Q_{\rm H} = 2000  \text{J},  Q_{\rm L} = 750  \text{J},  W = 1250  \text{J}$
(C)	$Q_{\rm H} = 6000  \text{J},  Q_{\rm L} = 500  \text{J},  W = 5500  \text{J}$
(D)	$Q_{\rm H} = 6000  \text{J},  Q_{\rm L} = 600  \text{J},  W = 5500  \text{J}$
	Advonce Engline et in S



Q.23	Two surfaces P and Q are to be joined together. In which of the given joining operation(s), there is no melting of the two surfaces P and Q for creating the joint?
(A)	Arc welding
(B)	Brazing
(C)	Adhesive bonding
(D)	Spot welding
	Advoince Englineering





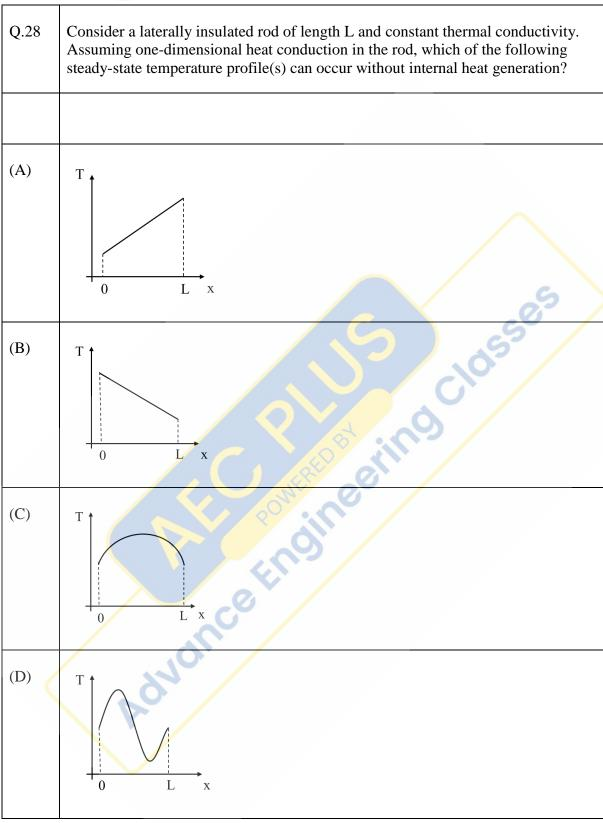
Q.25	In a metal casting process to manufacture parts, both patterns and moulds provide shape by dictating where the material should or should not go. Which of the option(s) given correctly describe(s) the mould and the pattern?
(A)	Mould walls indicate boundaries within which the molten part material is allowed, while pattern walls indicate boundaries of regions where mould material is not allowed.
(B)	Moulds can be used to make patterns.
(C)	Pattern walls indicate boundaries within which the molten part material is allowed, while mould walls indicate boundaries of regions where mould material is not allowed.
(D)	Patterns can be used to make moulds.
	Advance Engineering



Q.26	The principal stresses at a point P in a solid are 70 MPa, -70 MPa and 0. The yield stress of the material is 100 MPa. Which prediction(s) about material failure at P is/are CORRECT?
(A)	Maximum normal stress theory predicts that the material fails
(B)	Maximum shear stress theory predicts that the material fails
(C)	Maximum normal stress theory predicts that the material does not fail
(D)	Maximum shear stress theory predicts that the material does not fail
	Advoince Engineering Advoince Engineering



Q.27			ohr's circle representa ach circle is indicated l	
	$\tau$	$\begin{array}{c} \uparrow \\ \hline \\                               $	$\tau$ $0$ $\sigma$	σ
	M1	M2	M3	M4
(A)	M1		6	2505
(B)	M2			23
(C)	M3		1,0	
(D)	M4	C	celli	
		40,11		





Q.29	Two meshing spur gears 1 and 2 with diametral pitch of 8 teeth per mm and an angular velocity ratio $ \omega_2 / \omega_1 =1/4$ , have their centers 30 mm apart. The number of teeth on the driver (gear 1) is
	(Answer in integer)
	2 105505
	Advoince Engineering Advoince



Q.30	The figure shows a block of mass $m = 20$ kg attached to a pair of identical linear springs, each having a spring constant $k = 1000$ N/m. The block oscillates on a frictionless horizontal surface. Assuming free vibrations, the time taken by the block to complete ten oscillations is seconds. (Rounded off to two decimal places)  Take $\pi = 3.14$ .
	clo's
	Advoince Engineering  Advoince Engineering

#### Q.31 A vector field

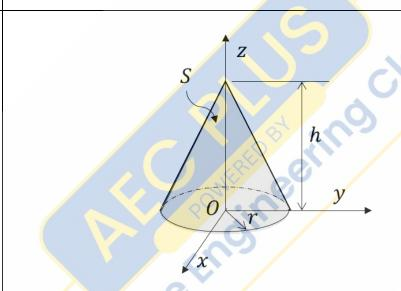
$$\mathbf{B}(x, y, z) = x \,\hat{\imath} + y \,\hat{\jmath} - 2z \,\hat{\mathbf{k}}$$

is defined over a conical region having height h=2, base radius r=3 and axis along z, as shown in the figure. The base of the cone lies in the x-y plane and is centered at the origin.

If n denotes the unit outward normal to the curved surface S of the cone, the value of the integral

$$\int_{S} \mathbf{B} \cdot \mathbf{n} \, dS$$

equals \_\_\_\_\_\_ . (Answer in integer)





Q.32	A linear transformation maps a point $(x, y)$ in the plane to the point $(\hat{x}, \hat{y})$ according to the rule
	$\hat{x} = 3y,  \hat{y} = 2x.$
	Then, the disc $x^2 + y^2 \le 1$ gets transformed to a region with an area equal to (Rounded off to two decimals)
	Use $\pi = 3.14$ .

Q.33	The value of k that makes the complex-valued function
	$f(z) = e^{-kx} (\cos 2y - i \sin 2y)$
	analytic, where $z = x + iy$ , is  (Answer in integer)
	Society of the second of the s

Q.34 The braking system shown in the figure uses a belt to slow down a pulley rotating in the clockwise direction by the application of a force  ${\bf P}$ . The belt wraps around the pulley over an angle  $\alpha=270$  degrees. The coefficient of friction between the belt and the pulley is 0.3. The influence of centrifugal forces on the belt is negligible.

During braking, the ratio of the tensions  $T_1$  to  $T_2$  in the belt is equal to \_\_\_\_\_\_. (Rounded off to two decimal places)

Take  $\pi=3.14$ .

Consider a counter-flow heat exchanger with the inlet temperatures of two fluids (1 and 2) being  $T_{1, \text{ in}} = 300 \text{ K}$  and  $T_{2, \text{ in}} = 350 \text{ K}$ . The heat capacity rates of the two fluids are  $C_1 = 1000 \text{ W/K}$  and  $C_2 = 400 \text{ W/K}$ , and the effectiveness of the heat exchanger is 0.5. The actual heat transfer rate is \_\_\_\_\_ kW. (Answer in integer)



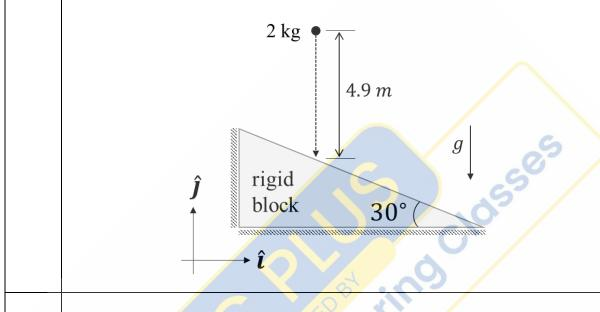
#### Q.36 – Q.65 Carry TWO marks Each

Q.36	Which one of the options given is the inverse Laplace transform of $\frac{1}{s^3-s}$ ? $u(t) \text{ denotes the unit-step function.}$
(A)	$\left(-1 + \frac{1}{2}e^{-t} + \frac{1}{2}e^{t}\right)u(t)$
(B)	$\left(\frac{1}{3}e^{-t} - e^t\right)u(t)$
(C)	$\left(-1 + \frac{1}{2}e^{-(t-1)} + \frac{1}{2}e^{(t-1)}\right)u(t-1)$
(D)	$\left(-1 - \frac{1}{2}e^{-(t-1)} - \frac{1}{2}e^{(t-1)}\right)u(t-1)$
	Po dilla



Q.37 A spherical ball weighing 2 kg is dropped from a height of 4.9 m onto an immovable rigid block as shown in the figure. If the collision is perfectly elastic, what is the momentum vector of the ball (in kg m/s) just after impact?

Take the acceleration due to gravity to be  $g = 9.8 \,\mathrm{m/s^2}$ . Options have been rounded off to one decimal place.

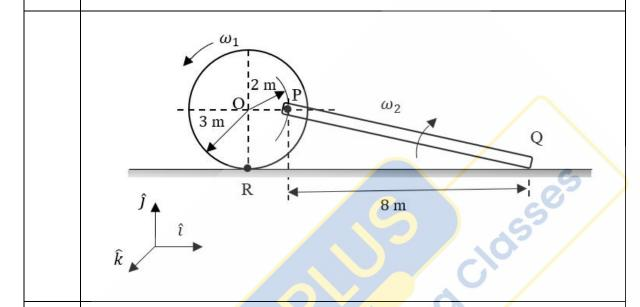


- (A)  $19.6 \hat{i}$
- (B)  $19.6\,\hat{j}$
- (C)  $17.0 \hat{\imath} + 9.8 \hat{\jmath}$
- (D)  $9.8 \hat{i} + 17.0 \hat{j}$



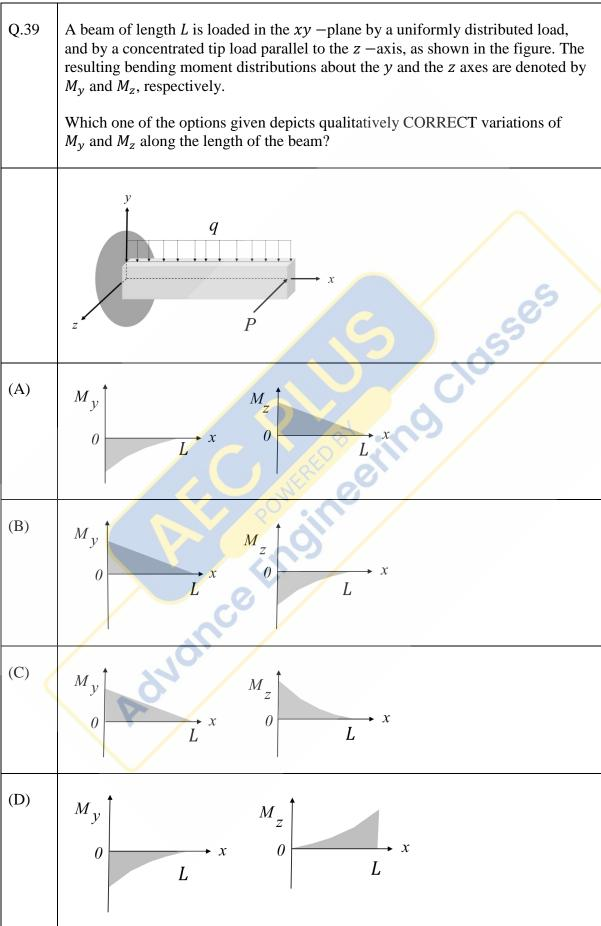
Q.38 The figure shows a wheel rolling without slipping on a horizontal plane with angular velocity  $\omega_1$ . A rigid bar PQ is pinned to the wheel at P while the end Q slides on the floor.

What is the angular velocity  $\omega_2$  of the bar PQ?

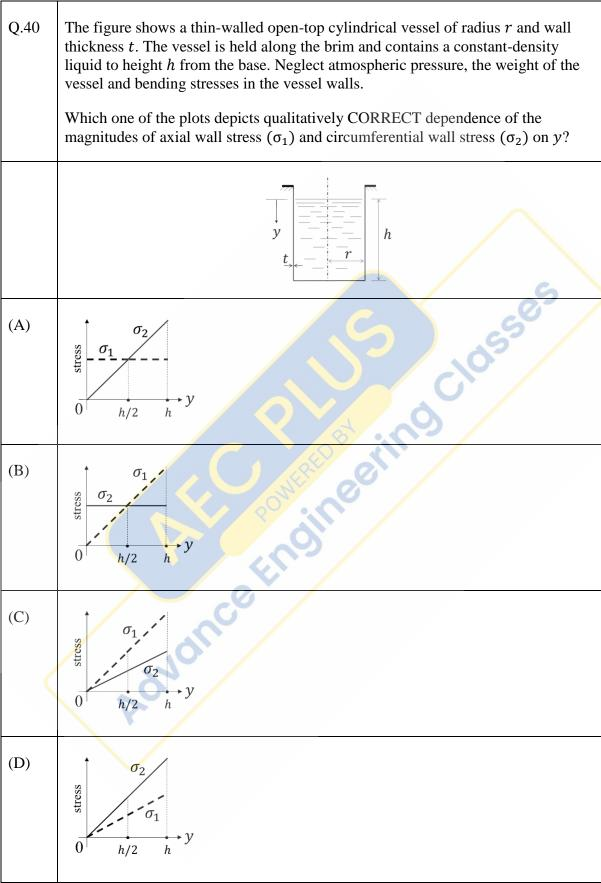


- (A)  $\omega_2 = 2\omega_1$
- (B)  $\omega_2 = \omega_1$
- (C)  $\omega_2 = 0.5\omega_1$
- (D)  $\omega_2 = 0.25\omega_1$







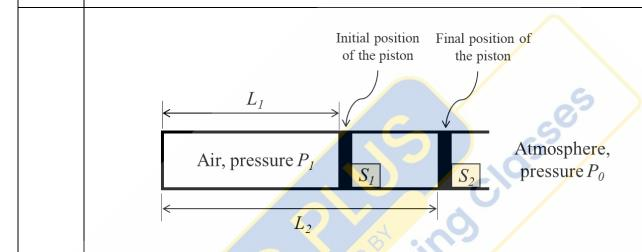




Q.41	Which one of the following statements is FALSE?
(A)	For an ideal gas, the enthalpy is independent of pressure.
(B)	For a real gas going through an adiabatic reversible process, the process equation is given by $PV^{\gamma} = \text{constant}$ , where $P$ is the pressure, $V$ is the volume and $\gamma$ is the ratio of the specific heats of the gas at constant pressure and constant volume.
(C)	For an ideal gas undergoing a reversible polytropic process $PV^{1.5}$ = constant, the equation connecting the pressure, volume and temperature of the gas at any point along the process is $\frac{P}{R} = \frac{mT}{V}$ , where $R$ is the gas constant and $m$ is the mass of the gas.
(D)	Any real gas behaves as an ideal gas at sufficiently low pressure or sufficiently high temperature.
	Advidince Engline

Consider a fully adiabatic piston-cylinder arrangement as shown in the figure. The piston is massless and cross-sectional area of the cylinder is A. The fluid inside the cylinder is air (considered as a perfect gas), with  $\gamma$  being the ratio of the specific heat at constant pressure to the specific heat at constant volume for air. The piston is initially located at a position  $L_1$ . The initial pressure of the air inside the cylinder is  $P_1 \gg P_0$ , where  $P_0$  is the atmospheric pressure. The stop  $S_I$  is instantaneously removed and the piston moves to the position  $L_2$ , where the equilibrium pressure of air inside the cylinder is  $P_2 \gg P_0$ .

What is the work done by the piston on the atmosphere during this process?



- (A) 0
- (B)  $P_0 A(L_2 L_1)$
- (C)  $P_1 A L_1 \ln \frac{L_1}{L_2}$
- (D)  $\frac{(P_2L_2 P_1L_1)A}{(1 \gamma)}$

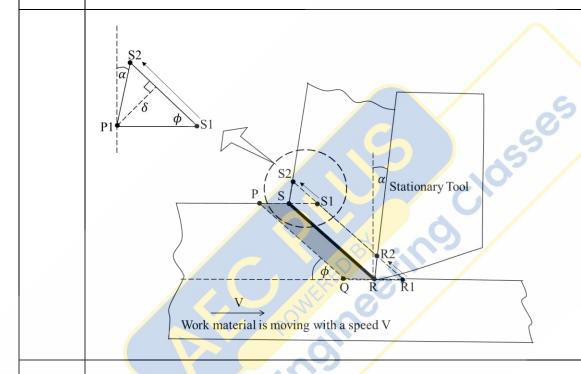


Q.43	A cylindrical rod of length $h$ and diameter $d$ is placed inside a cubic enclosure of side length $L$ . $S$ denotes the inner surface of the cube. The view-factor $F_{S-S}$ is
(A)	0
(B)	1
(C)	$\frac{(\pi dh + \pi d^2/2)}{6L^2}$
(D)	$1 - \frac{(\pi dh + \pi d^2/2)}{6L^2}$
	Confession of the Confession o
	Advonce Eines

Q.44 In an ideal orthogonal cutting experiment (see figure), the cutting speed V is 1 m/s, the rake angle of the tool  $\alpha = 5^{\circ}$ , and the shear angle,  $\phi$ , is known to be 45°.

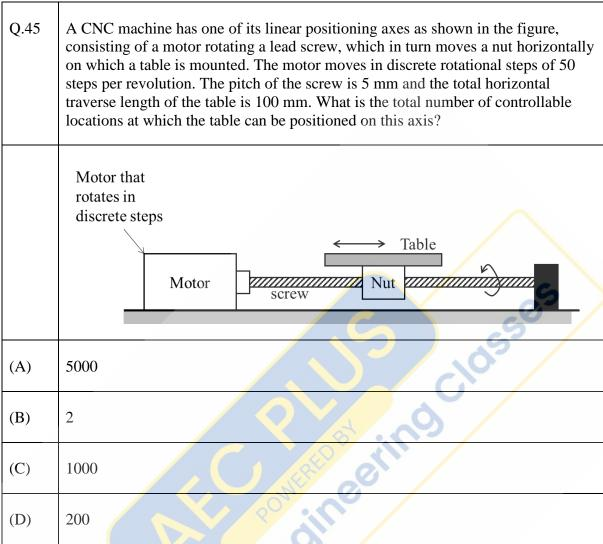
Applying the ideal orthogonal cutting model, consider two shear planes PQ and RS close to each other. As they approach the thin shear zone (shown as a thick line in the figure), plane RS gets sheared with respect to PQ (point R1 shears to R2, and S1 shears to S2).

Assuming that the perpendicular distance between PQ and RS is  $\delta = 25 \, \mu m$ , what is the value of shear strain rate (in s<sup>-1</sup>) that the material undergoes at the shear zone?



- (A)  $1.84 \times 10^4$
- (B)  $5.20 \times 10^4$
- (C)  $0.71 \times 10^4$
- (D)  $1.30 \times 10^4$



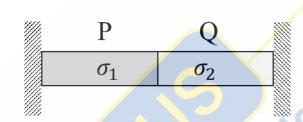




Q.46 Cylindrical bars P and Q have identical lengths and radii, but are composed of different linear elastic materials. The Young's modulus and coefficient of thermal expansion of Q are twice the corresponding values of P. Assume the bars to be perfectly bonded at the interface, and their weights to be negligible.

The bars are held between rigid supports as shown in the figure and the temperature is raised by  $\Delta T$ . Assume that the stress in each bar is homogeneous and uniaxial. Denote the magnitudes of stress in P and Q by  $\sigma_1$  and  $\sigma_2$ , respectively.

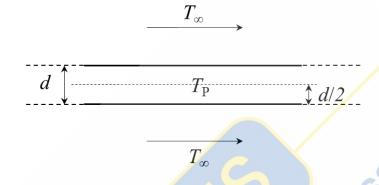
Which of the statement(s) given is/are CORRECT?



- (A) The interface between P and Q moves to the left after heating
- (B) The interface between P and Q moves to the right after heating
- (C)  $\sigma_1 < \sigma_2$
- (D)  $\sigma_1 = \sigma_2$



A very large metal plate of thickness $d$ and thermal conductivity $k$ is cooled by a stream of air at temperature $T_{\infty} = 300$ K with a heat transfer coefficient $h$ , as shown in the figure. The centerline temperature of the plate is $T_P$ . In which of the following case(s) can the lumped parameter model be used to study the heat transfer in the metal plate?



(	A)	$h = 10 \text{ Wm}^{-2}\text{K}^{-1}, k = 100 \text{ Wm}^{-1}\text{K}^{-1}, d = 1 \text{ mm}, T_P = 350 \text{ K}^{-1}$
`	,	,

(B) 
$$h = 100 \text{ Wm}^{-2}\text{K}^{-1}, k = 100 \text{ Wm}^{-1}\text{K}^{-1}, d = 1 \text{ m}, T_P = 325 \text{ K}$$

(C) 
$$h = 100 \text{ Wm}^{-2}\text{K}^{-1}, k = 1000 \text{ Wm}^{-1}\text{K}^{-1}, d = 1 \text{ mm}, T_P = 325 \text{ K}$$

(D) 
$$h = 1000 \text{ Wm}^{-2}\text{K}^{-1}, k = 1 \text{ Wm}^{-1}\text{K}^{-1}, d = 1 \text{ m}, T_P = 350 \text{ K}$$

Advance



Q.48	The smallest perimeter that a rectangle with area of 4 square units can have is units.
	(Answer in integer)

Q.49	Consider the second-order linear ordinary differential equation
	$x^2 \frac{d^2 y}{dx^2} + x \frac{dy}{dx} - y = 0,  x \ge 1$
	with the initial conditions
	$y(x=1)=6,  \left. \frac{dy}{dx} \right _{x=1} = 2.$
	The value of $y$ at $x = 2$ equals
	(Answer in integer)
	Advonce

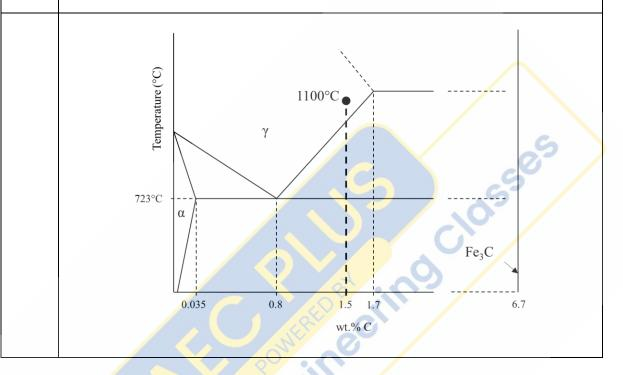
Q.50	The initial value problem
	$\frac{dy}{dt} + 2y = 0,  y(0) = 1$
	is solved numerically using the forward Euler's method with a constant and positive time step of $\Delta t$ .
	Let $y_n$ represent the numerical solution obtained after $n$ steps. The condition $ y_{n+1}  \leq  y_n $ is satisfied if and only if $\Delta t$ does not exceed
	(Answer in integer)

Q.51	The atomic radius of a hypothetical face-centered cubic (FCC) metal is $(\sqrt{2}/10)$ nm. The atomic weight of the metal is 24.092 g/mol. Taking Avogadro's number to be $6.023\times10^{23}$ atoms/mol, the density of the metal is kg/m <sup>3</sup> .  (Answer in integer)
	Advonce Engill



Q.52 A steel sample with 1.5 wt.% carbon (no other alloying elements present) is slowly cooled from 1100 °C to just below the eutectoid temperature (723 °C). A part of the iron-cementite phase diagram is shown in the figure. The ratio of the pro-eutectoid cementite content to the total cementite content in the microstructure that develops just below the eutectoid temperature is \_\_\_\_\_\_.

(Rounded off to two decimal places)





A part, produced in high volumes, is dimensioned as shown. The machining process making this part is known to be statistically in control based on sampling data. The sampling data shows that D1 follows a normal distribution with a mean of 20 mm and a standard deviation of 0.3 mm, while D2 follows a normal distribution with a mean of 35 mm and a standard deviation of 0.4 mm. An inspection of dimension C is carried out in a sufficiently large number of parts.

To be considered under six-sigma process control, the upper limit of dimension C should be \_\_\_\_\_\_ mm.

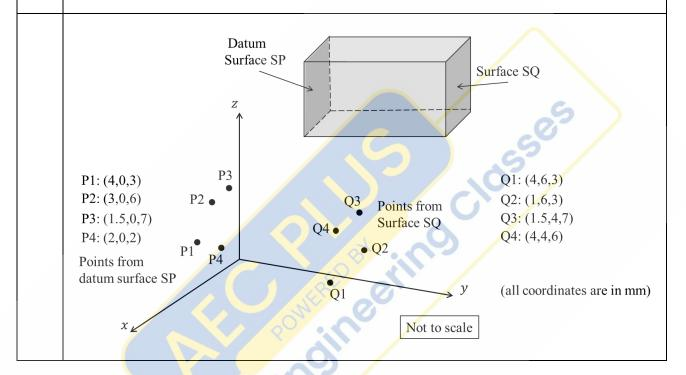
(Rounded off to one decimal place)



Q.54 A coordinate measuring machine (CMM) is used to determine the distance between Surface SP and Surface SQ of an approximately cuboidal shaped part. Surface SP is declared as the datum as per the engineering drawing used for manufacturing this part. The CMM is used to measure four points P1, P2, P3, P4 on Surface SP, and four points Q1, Q2, Q3, Q4 on Surface SQ as shown. A regression procedure is used to fit the necessary planes.

The distance between the two fitted planes is \_\_\_\_\_ mm

(Answer in integer)



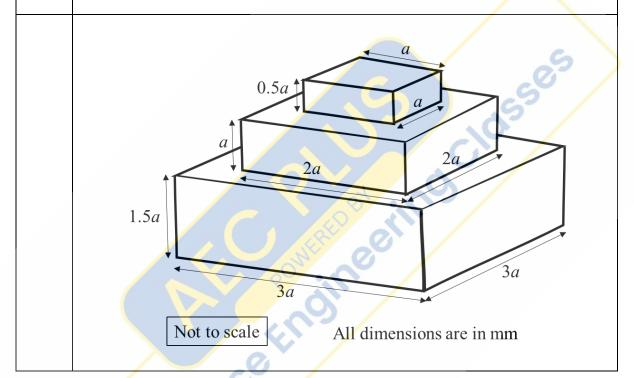


A solid part (see figure) of polymer material is to be fabricated by additive manufacturing (AM) in square-shaped layers starting from the bottom of the part working upwards. The nozzle diameter of the AM machine is *a*/10 mm and the nozzle follows a linear serpentine path parallel to the sides of the square layers with a feed rate of *a*/5 mm/min.

Ignore any tool path motions other than those involved in adding material, and any other delays between layers or the serpentine scan lines.

The time taken to fabricate this part is \_\_\_\_\_ minutes.

(Answer in integer)

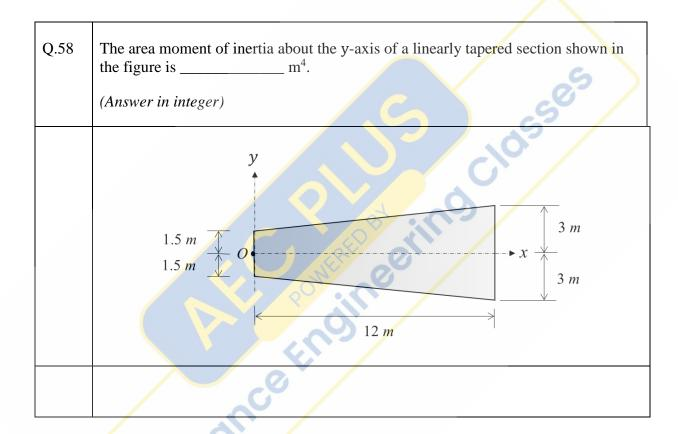




Q.56 An optical flat is used to measure the height difference between a reference slip gauge A and a slip gauge B. Upon viewing via the optical flat using a monochromatic light of wavelength 0.5 µm, 12 fringes were observed over a length of 15 mm of gauge B. If the gauges are placed 45 mm apart, the height difference of the gauges is \_\_\_\_\_ µm. (Answer in integer) Optical flat Gauge Gauge 45 mm 15 mm Flat surface Avoince Englinee



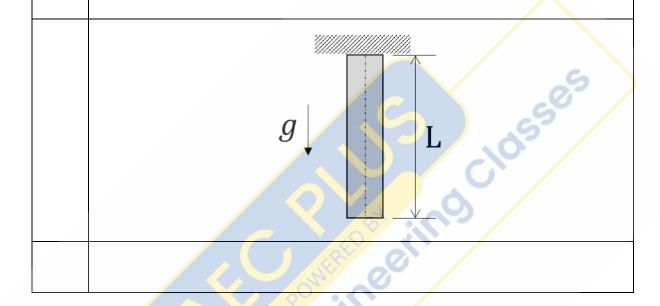
Q.57	Ignoring the small elastic region, the true stress $(\sigma)$ – true strain $(\varepsilon)$ variation of a material beyond yielding follows the equation $\sigma = 400\varepsilon^{0.3}$ MPa. The engineering ultimate tensile strength value of this material is MPa. (Rounded off to one decimal place)



Q.59 A cylindrical bar has a length L=5~m and cross section area  $S=10~m^2$ . The bar is made of a linear elastic material with a density  $\rho=2700~{\rm kg/m^3}$  and Young's modulus  $E=70~{\rm GPa}$ . The bar is suspended as shown in the figure and is in a state of uniaxial tension due to its self-weight.

The elastic strain energy stored in the bar equals \_\_\_\_\_\_ J. (Rounded off to two decimal places)

Take the acceleration due to gravity as  $g = 9.8 \,\mathrm{m/s^2}$ .



Q.60	A cylindrical transmission shaft of length 1.5 m and diameter 100 mm is made of a linear elastic material with a shear modulus of 80 GPa. While operating at 500 rpm, the angle of twist across its length is found to be 0.5 degrees.
(	The power transmitted by the shaft at this speed iskW. (Rounded off to two decimal places) Take $\pi=3.14$ .

Q.61	Consider a mixture of two ideal gases, X and Y, with molar masses $\overline{M}_X = 10 \text{ kg/kmol}$ and $\overline{M}_Y = 20 \text{ kg/kmol}$ , respectively, in a container. The total pressure in the container is $100 \text{ kPa}$ , the total volume of the container is $10 \text{ m}^3$ and the temperature of the contents of the container is $300 \text{ K}$ . If the mass of gas-X in the container is $2 \text{ kg}$ , then the mass of gas-Y in the container is $2 \text{ kg}$ . (Rounded off to one decimal place)  Assume that the universal gas constant is $8314 \text{ J kmol}^{-1}\text{K}^{-1}$ .

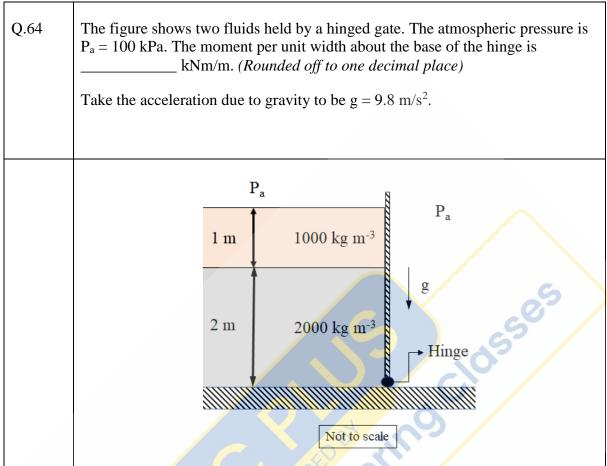
Q.62 The velocity field of a certain two-dimensional flow is given by  $V(x,y) = k(x\hat{\imath} - y\hat{\jmath})$  where  $k = 2 \text{ s}^{-1}$ . The coordinates x and y are in meters. Assume gravitational effects to be negligible.

If the density of the fluid is  $1000 \text{ kg/m}^3$  and the pressure at the origin is 100 kPa, the pressure at the location (2 m, 2 m) is \_\_\_\_\_ kPa.

(Answer in integer)

Q.63 Consider a unidirectional fluid flow with the velocity field given by  $V(x,y,z,t) = u(x,t) \, \hat{\imath}$  where u(0,t)=1. If the spatially homogeneous density field varies with time t as  $\rho(t)=1+0.2e^{-t}$  the value of u(2,1) is \_\_\_\_\_\_\_. (Rounded off to two decimal places) Assume all quantities to be dimensionless.





Advoince Englis



An explosion at time t=0 releases energy E at the origin in a space filled with a gas of density  $\rho$ . Subsequently, a hemispherical blast wave propagates radially outwards as shown in the figure.

Let R denote the radius of the front of the hemispherical blast wave. The radius R follows the relationship R=k  $t^aE^b\rho^c$ , where k is a dimensionless constant. The value of exponent a is \_\_\_\_\_\_.

(Rounded off to one decimal place)

**END OF QUESTION PAPER**